

Introduction

C&P Security offer a wide range of collapsible gates to meet all customer needs.

Our most popular range is the London Gate, which is bottom wheel, fully retractable, custom built for any opening, smooth running, lightweight, with elegant good looks and the option of either an X or S type lattice.

These gates are manufactured to keep intruders out and maximum light in.

Windows and doors can be left open while the collapsible gate is fully locked. When not in use the collapsible gate can be pushed back out of sight.

The top hung range will offer all of the above but with a special wheel design which is concealed in the top track.

This gate is also available with a small 20 mm bottom track.

Our Level 1 Collapsible Gate is insurance approved and has been tested to meet the standards of LPS 1175 security rating classification 1.

Collapsible gates can be fitted inside and out and in a wide range of applications:

- Domestic
- Commercial
- Retail
- Counter tops
- Bars
- Cabinets



Best of Both

With various options available, C&P Security have all your needs covered.

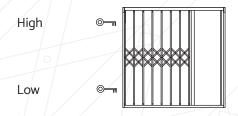
All this from a collapsible gate:

- Bottom wheel or top hung.
- X lattice or S lattice.
- 2-point hook bolt locking and 4 point hook bolt locking available.
- Standard locking or euro locking.

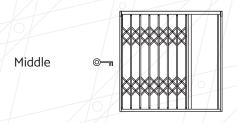


Powder Coating
Available in a full range of RAL colours

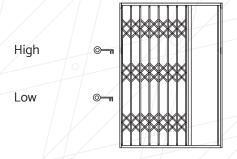
Rows of Lattices & Lock Positions



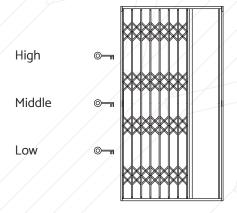
HEIGHT UP TO:	999	mm
ROWS OF LATTICE:	1	
STANDARD LOCK POSITION:	LOW / H	IGH



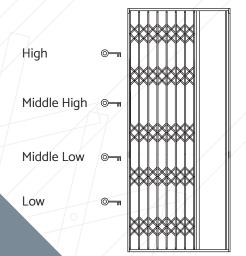
HEIGHT UP TO:	1000-1599 mm
ROWS OF LATTICE:	2
STANDARD LOCK POSITION:	MIDDLE



HEIGHT UP TO:	1600-2099 mm
ROWS OF LATTICE:	3
STANDARD LOCK POSITION:	MID LOW / MID HIGH



HEIGHT UP TO:	2100-2699 mm
ROWS OF LATTICE:	4
STANDARD LOCK POSITION:	LOW / MIDDLE / HIGH



HEIGHT UP TO:	2700-3500 mm	
ROWS OF LATTICE:	5	
STANDARD LOCK POSITION:	LOW / LOW MIDDLE / MID HIGH / HIGH	



Collapsible Gate Applications Peace of mind for your home. Designed to let maximum light and

Designed to let maximum light and ventilation in whilst keeping intruders out, our C&P Collapsible Gates are the perfect solution for domestic applications.

When not in use these retractable gates are surprisingly unobtrusive. Fitted to the door or window surround, they can disappear neatly behind curtains, maintaining the aesthetic appeal of your home.

Landlords are also opting for the collapsible gate as emergency access is paramount from basement rooms. Bulky steel grilles fitted internally or externally are no longer desirable, as window maintenance is much easier with a collapsible gate.

DOMESTIC APPLICATIONS:

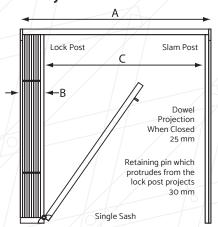
- Houses
- Flats
- Bungalows
- Vulnerable ground floor windows or doors
- Basements
- Caravans
- Outbuildings
- Sheds





Specification

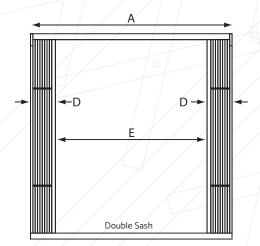
Security Gates Bunch Sizes (mm)



NOTE: All clear opening sizes for single sash gates allow for the slam post.

For hinge aside gates the bunch size is increased by a further 30 mm per sash.

NOTE: Folding tracks with a length of 600 mm or more are supplied with a retaining pin as standard. This is located between 488 mm and 568 mm from the ground regardless of track length. **The retaining pin projects 60 mm beyond the lock post when the track is lowered and 30 mm when raised.** If the width of the gate is greater than the height check that there will be sufficient room for the bottom track to fold up into.





UNEVEN SASHES: On double sash gates, the sashes can be split with the majority opening to one side, useful where there is a preference or a limited space at one side of the aperture to accommodate the retracted sash.

Bunch Sizes (mm)

17 17				. 1 1
	SINGL	E SASH	DOUBL	E SASH
OVERALL GATE WIDTH 'A'	SINGLE SASH BUNCH 'B'	CLEAR OPENING WIDTH 'C'	DOUBLE SASH PER BUNCH 'D'	CLEAR OPENING WIDTH 'E'
250	110	78	110	30
300	110	128	110	80
350	110	178	110	130
400	126	212	110	180
450	126	262	110	230
500	142	296	110	280
600	142	396	110	380
700	158	480	126	448
800	174	564	126	548
900	190	648	142	616
1000	190	748	142	716
1100	206	832	142	816
1200	222	916	158	884
1300	238	1000	158	984
	-			
1400	238	1100	158	1084
1500	254	1184	174	1152
1600	270	1268	174	1252
1700	286	1352	190	1320
1800	302	1436	190	1420
1900	302	1536	190	1520
2000	334	1604	206	1588
2100	350	1688	206	1688
2200	366	1772	222	1756
2300	366	1872	222	1856
2400	382	1956	222	1956
2500	398	2040	238	2024
2600	414	2124	238	2124
2700	414	2224	238	2224
2800	430	2308	254	2292
2900	446	2392	254	2392
3000	462	2476	270	2460
3100	478	2560	270	2560
3200	478	2660	270	2660
3300	494	2744	286	2728
3400	510	2828	286	2828
3500	526	2912	302	2896
3600	526	3012	302	2996
3700	542	3096	302	3096
3800	558	3180	334	3132
3900	574	3264	334	3232
4000	574	3364	334	3332
4100	606	3432	350	3400
4200	622	3516	350	3500
4300	638	3600	366	3568
4400	654	3684	366	3668
4500	654	3784	366	3768
4600	670	3868	382	3836
4700	686		382	
• • • • • • • • • • • • • • • • • • • •	702	3952		3936
4800		4036	398	4004
4900	702	4136	398	4104
5000	718	4220	398	4204
5100	734	4304	414	4272
5200	750	4388	414	4372
5300	750	4488	414	4472
5400	766	4572	430	4540
5500	782	4656	430	4640
5600	798	4740	446	4708
5700	814	4824	446	4808
5800	814	4924	446	4908
5900	830	5008	462	4976
6000	846	5092	462	5076

PLEASE NOTE: The clear opening widths detailed above apply to retractable gates with fixed tracks. If the gate requires folding bottom tracks or the hinge aside option (with or without folding bottom tracks) you will need to add 60 mm per bunch to the bunch sizes above.

*Please ask for details on widths greater than 6 m

Sizes (mm)

	1001 GATE	
Sizing	Single Sash	Double Sash
Min Width	500	1000
Min Height	1000	1000
Max Width	3000	6000
A4 11 1 1 4		

LONDON GATE				
Sizing	Single Sash	Double Sash		
Min Width	350	700		
Min Height	500	500		
Max Width	*3000	*6000		
May Height	3500	3500		

I	WEIGHT	
	19 kgm²	

LOCK	HOOKS
Gate Height	Number of lock
Range (mm)	hooks available
1000+	2 (4 optional)
1000-500	2
500-350	Fixed Panel





*NOTE: The London Gate can accommodate an unlimited width with multiple sashes. Sashes are made in single pieces up to 2 m wide. Larger sizes are made in sections for assembly on site, ensuring the weight of each section can be handled safely. Gates which are wider than 4 m will be supplied with the top track in two pieces, the split will be in the middle. Where two split sashes meet two pickets are joined together using bolts and fixing plates supplied loose (see illustration above). PLEASE NOTE: Level 1 Gate not available in Hinge A Side. Euro Locking – add on 30 mm for locking post.

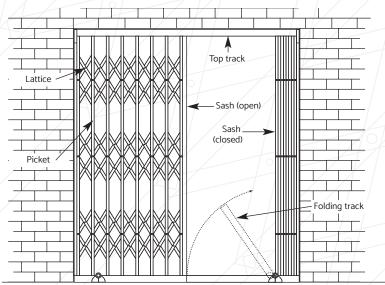
Specification

Terminology

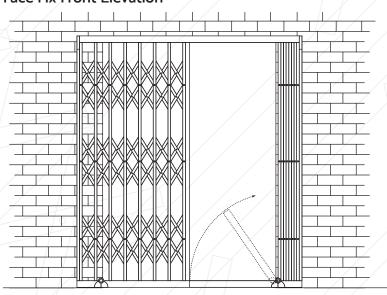
The following lists the preferred terminology applied to our gates (in grey, on the left of the table) and alternatives which are also in common use:

SASH	Bunch / Stack / Hand
TOP TRACK	Top runner / Top Rail / Top Guide
FOLDING TRACK	Lift up / Hinge (should not be used – can be confused with the hinge aside option)
REMOVABLE TRACK	Lift Out / Lift Off
HINGE ASIDE	Hinging Sash / Swinging Sash / Fold Back
C-SIDE FIXING FRAME	C-Side / Reinforcing for Top Track / Strengthening for Top Track
REVEAL FIXED	Between Walls / Recess
FACE FIXED	Surface Mounted / Plant On
BI-PARTING	Double / Double Draw / Split
KEYED ALIKE	Suited / Same
PICKET	Upright
	TOP TRACK FOLDING TRACK REMOVABLE TRACK HINGE ASIDE C-SIDE FIXING FRAME REVEAL FIXED FACE FIXED BI-PARTING KEYED ALIKE

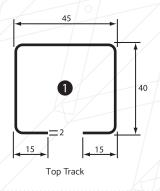
Reveal Fix Front Elevation

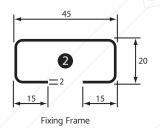


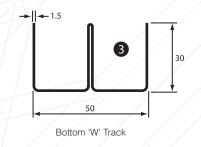
Face Fix Front Elevation

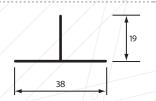


Track Profiles

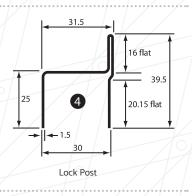


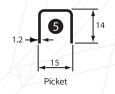






Low profile Bottom 'T' Track Low security option SeceuroGuard 1000 only







London Collapsible Gate

ORDER FORM Tel: 0208 545 0404 Email: sales@candpsecurity.co.uk

	Application (brief description)	Order placed by (block capitals)	Customer
SECEUROGUARD		Delivery w/c	Order date
	POSTCODE		Delivery address
	Quote ref. FQ	Customer/job ref.	Purchase order no.

							ITEM QTY		
							97		
							OVERALL OVERALL (W) OR WINDOW (W) OR OLOUR		
							(W) OR DOOR (D)	WINDOW	
							COLOUR		
	London	SECURITY LEVEL LATTICE							
							X S BI-PART LEFT RIGHT ASIDE** FIXED ING MOVE (T)	LAITICE	
							Bi-PART		
							F	BUNCH*	
							RIGHT		
							ASIDE**	5	
							FIXED	- 50	
							NG M	BOLIOM IRACK	
							OVE (1	RACK	
_							W STANDAF		
							LOCKFI	LOCKTYPE	
							NO TEURO		
							STANDARD EURO-NO +EURO- EURO- HIGH HIGH MID LOW TOP LEFT RIGHT TOM		
_							R '	t	
							HIGH		
							MID	LOCK POSITION *	
							MID	\ *	
_							LOW	ļ	
							TOP		
								oriling ,	
							GHT B	- 2	
_							P 9	L	
							(£)		

*Note: viewed from inside **Note: *Please ensure you complete the Hinge Aside order form

SPECIAL REQUIREMENTS

Measurements are in mm and denote overall sizes. The product will be manufactured to the sizes provided; no further deduction for tolerances will be applied. Exchange or return is not possible.

please enter F,R or N in above boxes

*Drilling – Indicate: F=Face, R=Reveal, N=Undrilled

ROUTE

FOR OFFICE USE ONLY:

ACCOUNT CODE
TIME RECEIVED

D&T PROCESSED

D&T PLNG
D&T FAXED

ORDER NUMBER

RAL Colours

Standard range of RAL colours (FOC)



Other RAL colours available on request (may be subject to a surcharge)



More colour options...

Can't find the colour you're looking for? We offer Powder Coating in any RAL colour!* Give us a call on **020 8545 0404** to find out more.

*Can be ordered on 5kg, 10kg and 20kg boxes – prices on request.

Other products C&P Security offer...

C&P Security Products Limited have been manufacturing a wide range of high quality security products since 2006 and are proud to be the only dedicated manufacture to the trade only.







Based at our factory in Wimbledon, London, we offer a wide range of bespoke products along with a wealth of experience in the physical security market and a passion for quality and service.

Each product is custom made and everything can be tailored to fit the exact requirements of the customer. With a state of the art powder coating oven and spray back booth, we can powder coat to our customers' specification, in house, saving our customers time and money.

Order Forms & Price List

Full range of order forms can be downloaded at: candpsecurity.co.uk/downloads

For our current price list, please contact the office at admin@candpsecurity.co.uk







COMING SOON: SPRING 2022



OUR FULL RANGE OF AWNINGS!

- New for 2022 a full range of awnings from ERHARDT and AVZ.
- Set sizes available for same week delivery.
- Or a full range of awnings in a wide range of RAL colours and fabrics.
- Also available is a range of awning brackets.
- Speak with our office to be included on our mailing list.

020 8545 0404

candpsecurity.co.uk

sales@candpsecurity.co.uk

